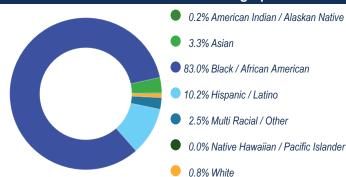


JOHN BARTRAM HIGH SCHOOL

2021-22 SCHOOL PROGRESS REPORT ON EDUCATION AND EQUITY

School Code | 1010 Sector | District Network | Network 13
Principal Name | Mr Brian Johnson
Address | 2401 S 67th St
Phone | 215-400-8100 Website | bartram.philasd.org/
Report Type | High School Grades in Report | 9-12
Admissions Category | Neighborhood
Turnaround Model | Academic Improvement Plan
Receives K8 Report | No
Oct 1 Enrollment | 489

Student Enrollment and Demographics



642

Total Number of Students Served for 10+ Days Over the Year

16.8%

% English Learners

28.8%

% Students with IEPs

81.4%

% Economically Disadvantaged

Student Attendance

18.7%

% Students Attending at Least 95% of Instructional Days

33.8%

% Students Attending at Least 90% of Instructional Days

Score Level

Level 5

Performance

At or Above Target in

O out of 5 Eligible Metrics

0.0 %

Improvement

Insufficient Data for Score

Goal Performance (All Students)

GOAL 4 | % of 11th Graders Proficient on Algebra, Biology, & Literature Keystones

Score: 5.8 %

-25.9 pts from 2021-2022 target

NOT MEETING

no data prior year

GOAL 5 | % of 12th Grade Career and Technical Education (CTE) Students Meeting Industry Standards

Insufficient Sample

American Indian / Alaskan Native

Insufficient Data for Score

Performance

Insufficient Data for Score

Improvement

Level

Asian

Insufficient Data for Score

Insufficient Data for Score

Black / African American

Insufficient Data for Score

Insufficient Data for Score

Hispanic / Latino

Insufficient Data for Score

Insufficient Data for Score

Multi Racial / Other

Insufficient Data for Score

Insufficient Data for Score

Native Hawaiian / Pacific Islander

Insufficient Data for Score

Insufficient Data for Score

White

Insufficient Data for Score

Insufficient Data for Score

English Learners

Insufficient Data for Score

Insufficient Data for Score

Students with IEPs

Insufficient Data for Score

Insufficient Data for Score

Economically Disadvantaged

Insufficient Data for Score

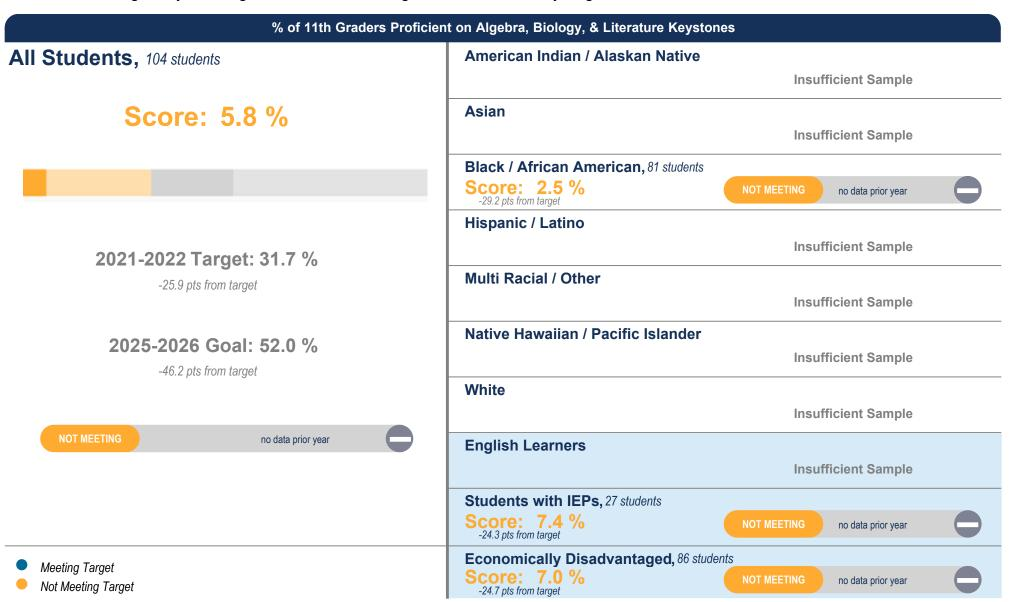
Insufficient Data for Score

Meeting TargetNot Meeting Target

Goal 4 - Keystone Proficiency

School Code | 1010 School Name | John Bartram High School

Goal 4: The percentage of students who are proficient on all three state high school assessments (Algebra, Literature, and Biology) by the end of their 11th grade year will grow from 26.1% in August 2019 to 52.0% by August 2026.



Goal 5 - Career and Technical Education

Graduation and College Readiness

School Code | 1010 School Name | John Bartram High School

Goal 5: The percentage of Career and Technical Education (CTE) students who pass an industry standards-based competency assessment by the end of their 12th grade year will grow from 54.5% in August 2019 to 80.0% in August 2026.

% of 12th Grade CTE Students Meeting Industry Standards

All Students

Insufficient Sample

AP, IB, or Dual Enrollment Course Metrics

0.0 %

0.0 %

100.0 %

% of Students Meeting Standard on AP Exam, on IB Exam, or in Dual Enrollment Course by End of 12th Grade % of Students
Participating in but Not
Meeting Standard on AP
Exam, IB Exam, or Dual
Enrollment Course by the
End of 12th Grade

% of Students Not Participating in AP Exam, IB Exam, or Dual Enrollment Course by the End of 12th Grade

Other Key Metrics

78.0 %

25.8 %

37.5 %

Ninth-Grade On-Track Rate First-Fall Matriculation

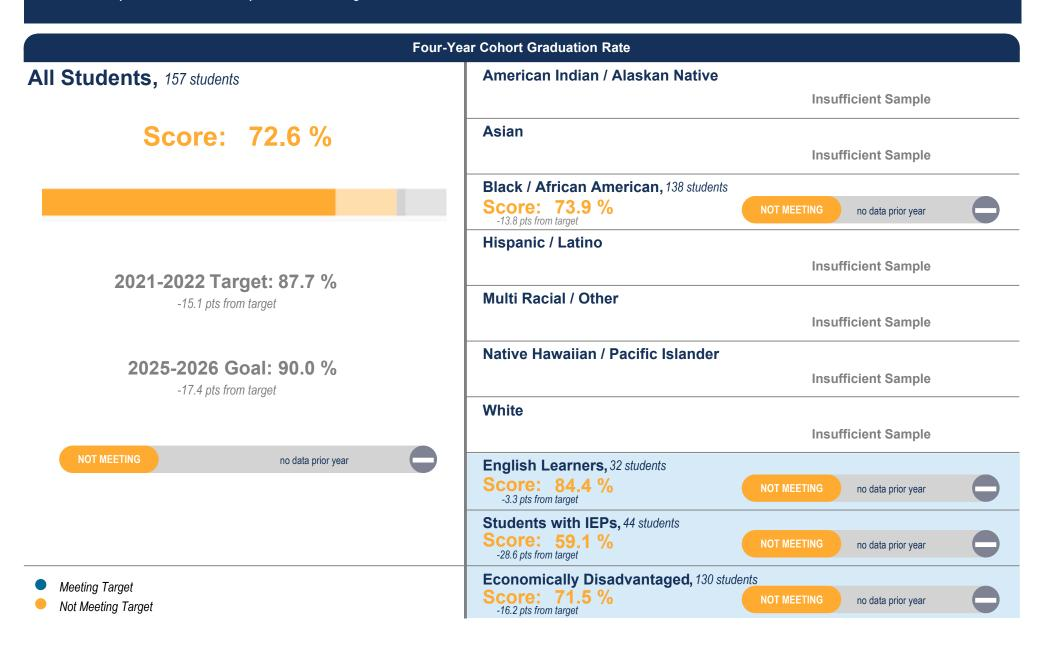
% of Students Completing the FAFSA by End of 12th Grade

Meeting Target

Not Meeting Target

Graduation and College Readiness

School Code | 1010 School Name | John Bartram High School



Graduation and College Readiness

School Code | 1010 School Name | John Bartram High School

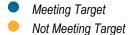
Four-Year Cohort Drop-Out Rate		Four-Year Cohort Continuation Rate		
All Students 33 out of 157 students Score: 21.0%		All Students 10 out of 157 students Score: 6.4%		
American Indian / Alaskan Native	Insufficient Sample	American Indian / Alaskan Native	Insufficient Sample	
Asian	Insufficient Sample	Asian	Insufficient Sample	
Black / African American 27 out of 138 students	Score: 19.6%	Black / African American 9 out of 138 students	Score: 6.5%	
Hispanic / Latino	Insufficient Sample	Hispanic / Latino	Insufficient Sample	
Multi Racial / Other	Insufficient Sample	Multi Racial / Other	Insufficient Sample	
Native Hawaiian / Pacific Islander	Insufficient Sample	Native Hawaiian / Pacific Islander	Insufficient Sample	
White	Insufficient Sample	White	Insufficient Sample	
English Learners 4 out of 32 students	Score: 12.5%	English Learners 1 out of 32 students	Score: 3.1%	
Students with IEPs 12 out of 44 students	Score: 27.3%	Students with IEPs 6 out of 44 students	Score: 13.6%	
Economically Disadvantaged 29 out of 130 students	Score: 22.3%	Economically Disadvantaged 8 out of 130 students	Score: 6.2%	

Guardrail 1 - Welcoming and Supportive Schools

School Code | 1010 School Name | John Bartram High School

Guardrail 1: Every school will be a safe, welcoming and healthy place where our students, staff and community want to be and learn each day. This means that our schools will be: 1) environmentally safe and clean; and 2) spaces with inclusive climates that provide students with access to robust social, emotional, and mental health supports.

School Climate Score	School Climate Survey
Insufficient Sample	Insufficient Sample Insufficient Sample Student Rating Parent Rating Teacher Rating
School Instruction Score	School Instruction Survey
Insufficient Sample	Insufficient Sample Insufficient Sample Student Rating Parent Rating Teacher Rating



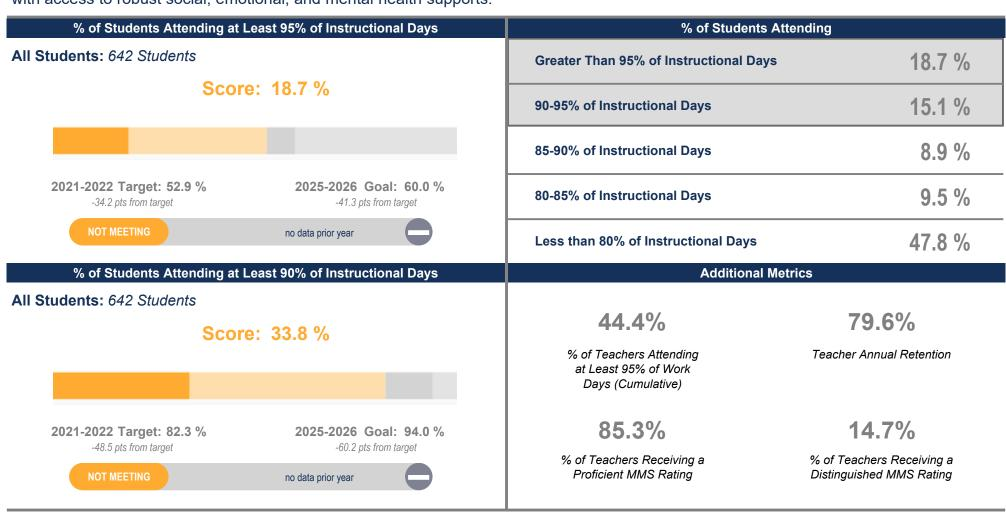


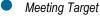
Yes

Guardrail 1 - Welcoming and Supportive Schools

School Code | 1010 School Name | John Bartram High School

Guardrail 1: Every school will be a safe, welcoming and healthy place where our students, staff and community want to be and learn each day. This means that our schools will be: 1) environmentally safe and clean; and 2) spaces with inclusive climates that provide students with access to robust social, emotional, and mental health supports.





Not Meeting Target

Guardrail 2 - Enriching and Well-rounded School Experiences

Guardrail 3 - Partnering with Parents / Family Members

School Code | 1010 School Name | John Bartram High School

Guardrail 2: Every student will have a well-rounded education with co-curricular opportunities, including arts and athletics, integrated into the school experience.

Guardrail 3: Every parent and guardian will be welcomed and encouraged to be partners in their child's school community.

% of Students Participating in Co-Curricular / Athletics Activities **School Relationship Score** % of Students Participating in Co-Curricular / Athletics **Insufficient Sample** Activities **Data Unavailable Additional Metrics** Yes School Has a SAC/Parent Advisory Group Yes School Has a SAC/Parent Advisory Group That Meets Regularly Meeting Target Number of SAC/Parent Advisory Group Not Meeting Target Meetings

Guardrail 4 - Addressing Racist Practices

School Code | 1010 School Name | John Bartram High School

Guardrail 4: Our students' potential will not be limited by practices that perpetuate systemic racism and hinder student achievement.

	Suspension Disproportionality			% of Students Receiving Zero Out-of-School Suspensions			
	% of Enrollment (Total Enrollment)		% of Suspensions Given to Each Subgroup	All Students: 642 Students			
All Students		(489)		84.4 %			
American Indian / Alaskan Native	0.2 %	(1)	2.7 %				
Asian	3.3 %	(16)	0.0 %				
Black / African American	83.0 %	(406)	93.2 %	2021-2022 Target -10.6 pts from targ		26 Goal: 95.0 % 6 pts from target	
Hispanic / Latino	10.2 %	(50)	4.1 %	NOT MEETING	no data pric	or vegr	
Multi Racial / Other	2.5 %	(12)	0.0 %		no data pric	n yeai	
Native Hawaiian / Pacific Islander	0.0 %	(0)	0.0 %	Disproportion	ality in AP, IB, and Dual Enro	ollment Courses	
White	0.8 %	(4)	0.0 %	_ All Students	Black / African American	Hispanic / Latino	
English Learners	16.8 %	(82)	3.4 %	0.9 %	1.0 %	0.0 %	
Students with IEPs	28.8 %	(141)	28.4 %				
Economically Disadvantaged	81.4 %	(398)	89.9 %	Meeting TargetNot Meeting Tar	raet		